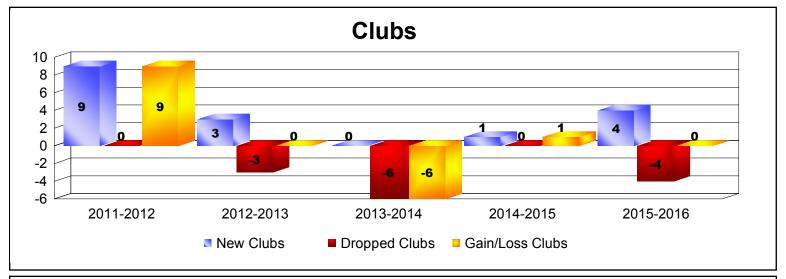
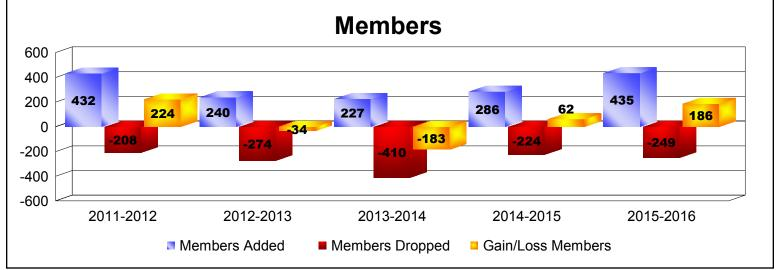
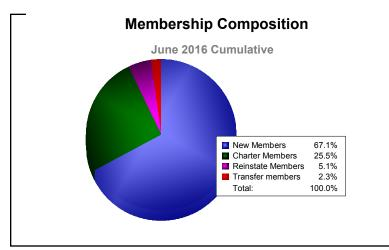
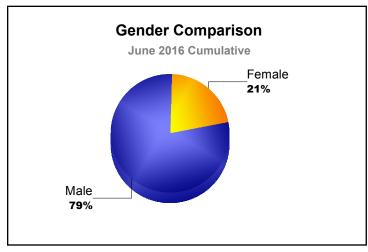
District 323D1 As of June 2016 Cumulative

Year	New Clubs	Dropped Clubs	Gain/ Loss Clubs	New Members	Charter Members	Reinstate Members	Transfer Members	Total Member Added	Total Members Dropped	Gain/ Loss Members
2011-2012	9	0	9	198	200	34	0	432	-208	224
2012-2013	3	-3	0	153	78	9	0	240	-274	-34
2013-2014	0	-6	-6	166	20	40	1	227	-410	-183
2014-2015	1	0	1	212	47	25	2	286	-224	62
2015-2016	4	-4	0	292	111	22	10	435	-249	186
Average	3	-3	1	204	91	26	3	324	-273	51









MBR0065 Page 1 of 1 9/15/2016 10:43:33AM